ParisTech

Family Name:	
Given Name:	
University:	
Department:	
ParisTech Number:	

Scientific Test : 2^d Part

Computer sciences / Physics / Chemistry / Life Sciences

DO NOT OPEN THE BOOKLET BEFORE BEING INVITED

Instructions:

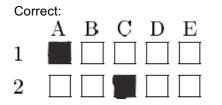
related field.

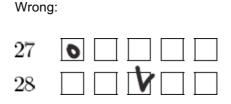
- You have **1h30** for answering this second part of the test.
- Each question or statement of this test is followed by five suggested answers or completions. Select the one that is the best in each case and then mark the corresponding box on the answer sheet.
 Beware, multiple answers will be considered as wrong.
- For each question, a level of difficulty (+, ++ or +++) is indicated.
 All candidates are expected to answer questions of lower difficulty (+) in computer sciences and physics.
 Questions of higher difficulty (+++) are to be treated by candidates with a specialized training in the
- Answer firstly questions related to your specialty.
- +1 point for a right answer, -1/4 for a wrong answer, 0 for no answer
- All material must be given back at the end of the test.
- No separate rough drafts allowed; use the back of the subject pages as rough drafts.
- Do not remove the staple of the booklet.
- Mobile phones must be switched off.
- Calculators and electronic dictionaries are not allowed.
- Bilingual paper dictionaries are accepted if they do not contain any formula.
- Write your name(s), department and university on the first page of the booklet.

Please read carefully the instructions to fill out the answer sheets of the written test

You must fill the sheet preferably with a **black pen**; a blue pen is acceptable if you don't have a black one. **Pencils** and red or green pens are forbidden.

Fill in the box corresponding to your answer, blackening it completely.





If you make a mistake: leave the box corresponding to your answers dark and indicate at the end of the line the letter of the answer you validate.




If you gave an answer and at the end you decide not to give any answer to the question : leave the box darken and darken another one on the line and indicate at the end of the line "NR" for no reply.



Write your full family name, as it is indicated in your passport, in latin characters, and then your given name, the name of your university, and the name of your school or of your department.

Fill the candidate number by darkening the corresponding boxes. For example, if your candidate number is 90259, darken 9 in the first column, 0 in the second column, 2 in the third column, etc.

ParisTech Number/ Numéro ParisTech



Remember: only one good answer for each question.